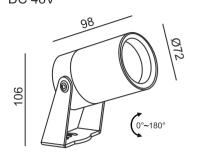
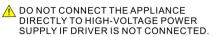
VISOR72 08.3012.11.930.GR

POWER: 10.5W DC 48V



SAFETY INSTRUCTIONS

- The appliance should be installed, connected and tested by qualified electrician, and in accordance with local regulations.
- Turn off the power supply before installation or maintenance of the appliance, and make sure that the cables will not be squeezed or damaged by sharp edges.
- The appliance should not be covered by insulation blankets or similar materials.
- Clean the appliance with a soft cloth and a standard PH neutral detergent. Stainless steel surfaces should be maintained regularly.
- Misuse of, or changes to the appliance shall nullify the guarantee. The manufacturer is free to change the design, specifications and instructions for assembly.



USE THE CORRECT DRIVER TO CONNECT.

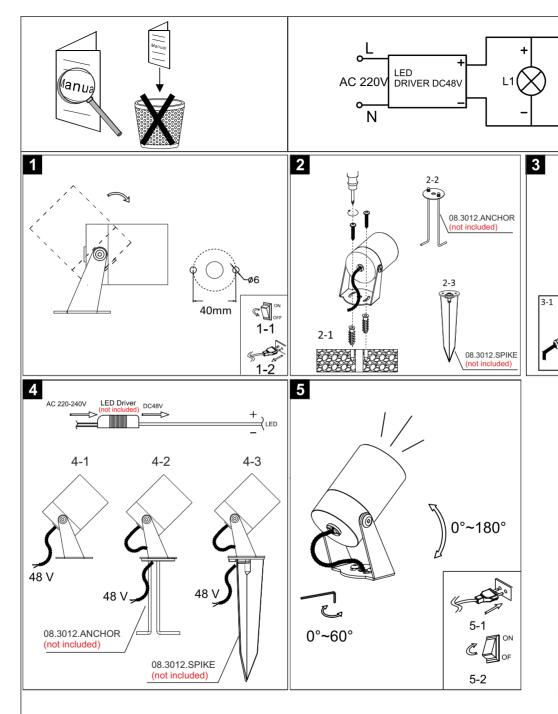
DO NOT TOUCH OR CLEAN THE LED ARRAY!













Lightonix sp. z o.o. UI Hoza, 86 lok. 410 00-682 Warszawa, Poland LIGHTING SOLUTIONS Telephone: +48 516 808 834

IP68 waterproof connector

(not included)